

# ALUMNI PERCEPTIONS OF THEIR EXPERIENCES AT VALDOSTA STATE UNIVERSITY

GRADUATES OF 2001 AND 2005

Strategic Research & Analysis Valdosta State University July 2006 This document has been revised to provide a visual summary of the perceptions of VSU alumni one year and fve years after graduation. Responses were received from one hundred fve one-year out alumni who graduated during the 2005 calendar year and ninety-two fve year out alumni who graduated during the 2001 calendar year.

This is the third year of web-based survey administration. Six hundred ffteen valid e-mail addresses were provided by the VSU Alumni Offce for alumni. The paper survey used in previous years asked alumni to respond to over ninety questions. The web survey, revised with the assistance of the VSU Alumni Association, eliminated over ffty questions, leaving a total of forty-four.

E-mail invitations to participate in the survey were sent to eligible alumni in February 2006. Two follow-up invitations were sent at later intervals, and responses were collected through the middle of April 2006. The combined response rate for all alumni completing the survey was 32%. It is anticipated that these results will be used by colleges and departments as one indicator of the effectiveness of the University's programs and services.

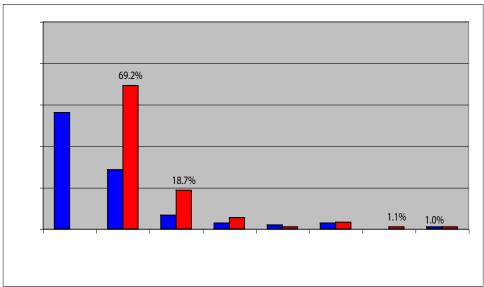
Angela Henderson, Institutional Research Analyst, designed the survey, coordinated the collection of data, and analyzed the results. The report was prepared by Linda Gooden, Research Associate, with the assistance of Tameka Woods, Graduate Assistant.

Special appreciation is extended to Karen Johnson in the VSU Alumni Offce who furnished the e-mail addresses for this study.

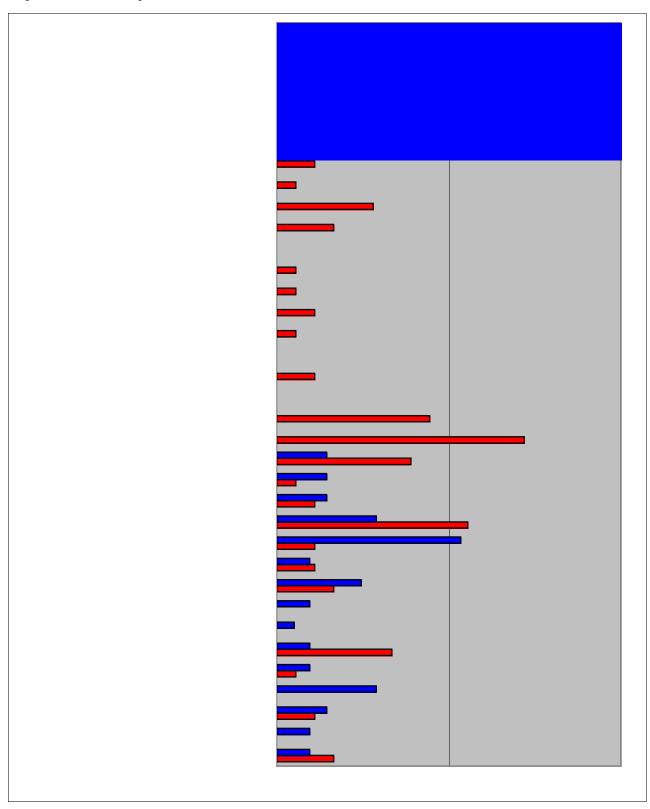


## **Background Characteristics**

### **Age of Respondents**



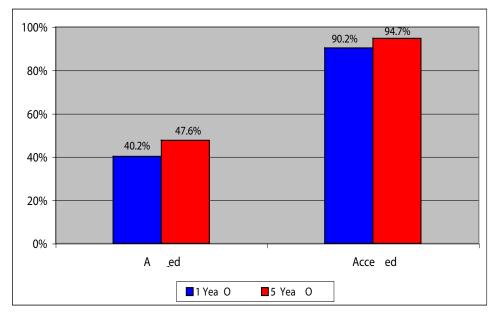
### Major Field of Study at VSU



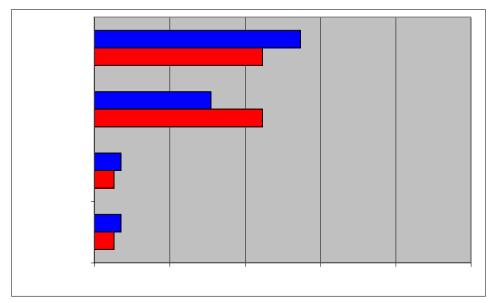


### **Graduate Studies**

#### Applied to graduate school and Accepted to graduate school



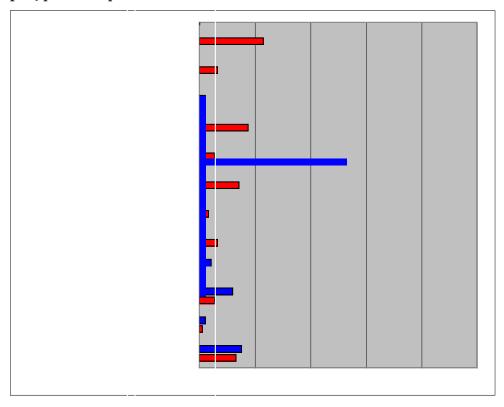
Were the courses in your major at VSU helpful in gaining admission to graduate or professional school?



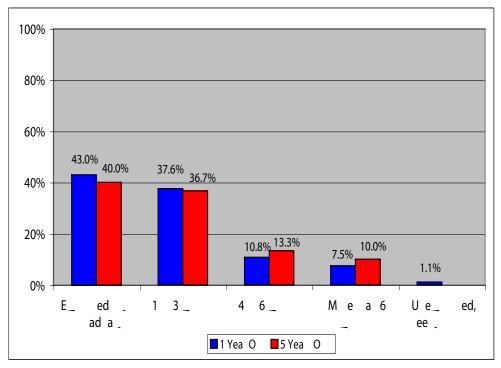


# **Employment**

#### $\underline{Jqy"fkf"\{qw"lpf"\{qwt"ltuv"lqdA}$



#### 

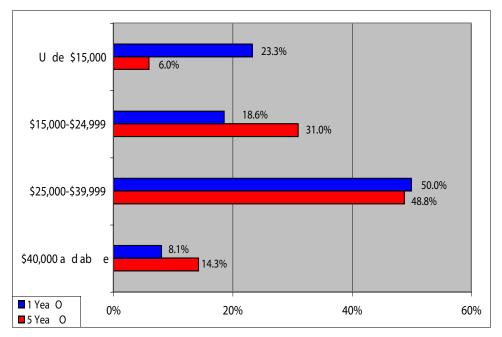


• 75 one-year out and 69 fve-years out alumni obtained their frst job three months or less after graduation from VSU.



#### **Annual Salary History**

#### Y jcv"ycu"{qwt"cppwcn"ucnct{"tcpig"yjgp"{qw"dgicp"{qwt"ltuv"lqdA



• 43 one-year out and 41 fve-years out alumni were earning between \$25,000 and \$39,999 annually at their frst job.

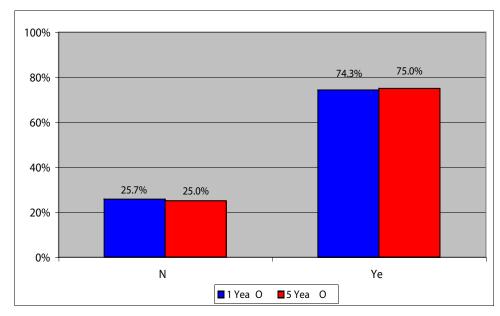
#### If you are currently working, what is your annual salary range?

- 47 one-year out and 30 fve-years out alumni are currently earning between \$25,000 and \$39,999 annually.
- 18 one-year out and 49 fve-years out alumni are currently earning \$40,000



#### **Alumni Relations**

### I consider myself a loyal alumnus/na of Valdosta State University.



#### I would like to be more involved as an alumnus/na of VSU.







# Alumni Rating of Academic Experiences in Major Field of Study - 1 year out

n	Mean			



# $V_{ ext{ALDOSTA}}\,S_{ ext{TATE}}\,U_{ ext{NIVERSITY}}$

How would you perceive the quality of education provided by VSU compared with that of

PAGE 18





	VSU Alumni One-Yea						
The three Services/Fa	acilities with the highest	quality of service rating	were:				
<u>One-Year Out (2005)</u> <u>Five-Years Out (2001)</u> ★EFF00470045★BC GETEMC (19TET0 0 0 0 4 GS0 gs72 72785 (nEMC5 ref® 0 0 1 10 17 (TJEM							
	-						
	-						
	-						